

SINEAX B840 Power Pack for 2-wire Transmitters

Carrying rail housing P13/70

CE

Application

The power supply unit SINEAX B 840 provides the DC power supply for 2-wire transmitters. There are 4 power supply outputs available. Each power supply output is monitored by a green LED. The corresponding green LED is continuously lit when the measuring / supply circuit is closed.

Features

- 4 input circuits:
 - 4 ... 20 mA, 24 V DC
- Electrical isolation between power supply and input circuits
- Power supply values monitoring by green LED's



Fig. 1. Power pack SINEAX B 840 in housing P13/70.

Technical data

Input circuit (MSK)

Signal range: 4 to 20 mA

with 2-wire transmitter

Supply voltage: Input circuit

24 V DC ± 7%

Current limiter ≤ 25 mA

Power supply →○

Nominal voltage: 24 V AC, ± 10%, 50/60 Hz 115 V AC, ± 10%, 50/60 Hz

230 V AC, ± 10%, 50/60 Hz

Power input

≤ 10 VA with 4 outputs

Safety

Protection class: II (protection isolated, EN 61 010)

Housing protection: IP 40 (test wire, EN 60 529)

Terminals protection: IP 20 (test finger, EN 60 529)

Rated insulation voltage

(versus earth): 230 V power supply

40 V output

Pollution degree: 2
Installation category: III

Test voltage: 3.7 kV

Installation data

Mechanical design: Housing P13/70

Material of housing: Lexan 940 (polycarbonate),

flammability Class V-0 acc. to UL 94, self-extinguishing, non-dripping,

free of halogen

Mounting position: Any

Mounting: For snapping onto top-hat rail

(35 x 15 mm or 35 x 7,5 mm) acc.

to EN 50 022

Weight: Approx. 0.4 kg

Electrical connections

Connection: Screw-type terminals with indirect

wire pressure

Permissible cross section

of the connection leads: ≤ 4.0 mm² single wire or 2 x 2.5 mm² fine wire

Environmental conditions

Operating temperature: - 10 to + 55 °C

Storage temperature: - 40 to + 70 °C

Relative humidity of

annual mean: ≤ 75%

Altitude: 2000 m max.

SINEAX B840

Power Pack for 2-wire Transmitters

Indoor use statement!

Standard versions

The following power pack versions are available as standard versions. It is only necessary to quote the **Order No.:**

Number of power outputs	Power supply 50/60 Hz	Order No.
4 power outputs	24 V AC	147 464
	115 V AC	147 472
	230 V AC	147 480

Spare parts

Description	Order No.
Operating Instructions B 840 Bdfe	147 521

Standard accessories

1 Operating Instructions in three languages: German, French and English

Electrical connections

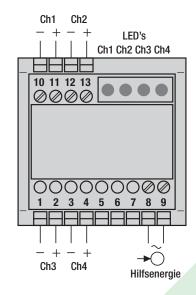
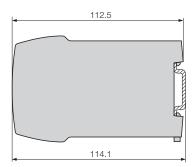


Fig. 3. Power pack with 4 outputs.

Dimensional drawing



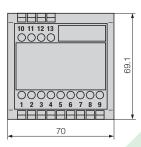


Fig. 2. SINEAX B 840 in housing **P13/70** clipped onto a top-hat rail (35×15 mm or 35×7.5 mm, acc. to EN 50 022).



Camille Bauer AG Aargauerstrasse 7 CH-5610 Wohlen / Switzerland

Phone: +41 56 618 21 11
Fax: +41 56 618 35 35
info@camillebauer.com
www.camillebauer.com